

SOLDER CONNECTION

Email: sales@solderconnection.co.uk | Tel: +44(0)1291 624 400



Delta 381 No Clean Flux

DESCRIPTION

381 is a No Clean halide-free flux designed for both wave soldering and surface mount board assembly applications. The low solids content of 381 flux results in virtually no residue remaining on the boards after soldering. 381 No Clean flux may be used with both high temperature Lead-Free and Sn-Pb soldering processes. 381 flux has been designed to improve soldering performance by minimizing bridging and other solder defects.

FEATURES AND BENEFITS

- Halide-free
- Low residue
- Excellent wetting
- Non-conductive/Non-corrosive residues
- Compatible with Lead-Free & Leaded Solder Systems

TECHNICAL DATA

	Specification	Test Method	
Flux Classification	r <mark>o</mark> l0	JSTD-004-00B	
Color and Appearance	Light Straw Liquid		
Copper Mirror	Pass	IPC-TM-650 2.3.32	
Corrosion	Pass	IPC-TM-650 2.6.15	
SIR	2.36 x 10 ¹³ ohms	IPC-TM-650 2.6.3.3	
Specific Gravity (g/cm3)	0.800 ± 0.005		
Solids Content	3.75 ± 0.75	IPC-TM-650 2.3.34	
Acid Number (mgKOH/g)	19.0 – 22.0	Titration	

PACKAGING

1L

5L

10L

CLEANING

381 is a no clean formulation, therefore, the residues are not required to be removed for typical applications. If residue removal is desired, the use of Everkleen 1005 Buffered Saponifier with a 5-15% concentration in hot 60 °C (140 °F) will aid in residue removal.

STORAGE & SHELF LIFE

381 Liquid Flux should be stored in a 65-80°F environment away from direct heat and flame. Shelf life is 2 years from date of manufacture.

DISPOSAL


381 contains hazardous ingredients therefore the flux should be disposed of in accordance with local, regional and national requirements.

PROCESS CONTROL

Control of flux during use is necessary to assure consistent flux deposition on the circuit board. Due to the very low solids content of no clean fluxes, specific gravity is not an accurate measure for assessing solids content. Monitoring and controlling acid number by titration is recommended for maintaining the proper flux concentration. Control of the flux can be achieved with 300A thinner to maintain fluxing activity. Over time debris and contaminants may accumulate in the flux reservoir. Therefore, periodically replacing the flux and cleaning the reservoir is recommended for consistent performance and minimizing debris build-up

Issue 1 - 25/02/20





SOLDER CONNECTION

Email: sales@solderconnection.co.uk | Tel: +44(0)1291 624 400

APPLICATION

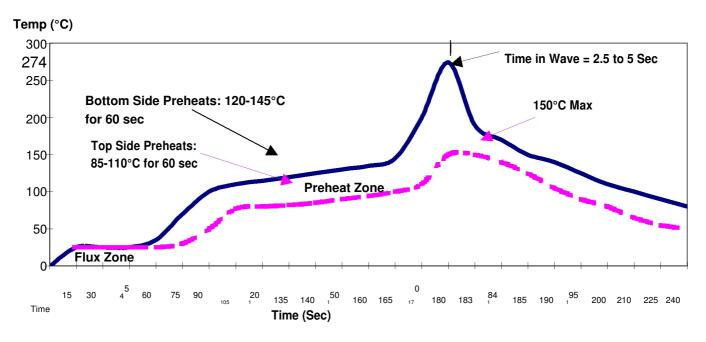
Flux Application


For mass wave soldering of OSP and plated circuit boards, spray, foam or wave fluxing can be utilized to apply this flux. Flux deposition density and uniformity are critical to successful use of low solids no-clean flux. If foam fluxing, the foam fluxer should be supplied with compressed air, which is free of oil and water. The flux tank should be full at all times. The surface of the flux should be 1-1/2 inches above the top of the flux aerator, or flux stone. Pressure should then be adjusted to produce the optimum foam height with a fine uniform foam head. After fluxing, an air knife should be used to remove excessive flux from the assembly.

Uniformity of the spray flux coating can be visually checked by running a tempered glass plate (usually supplied by machine manufacturer) through the spray and preheat sections, and inspected before going across the wave.

OPERATING PARAMETERS	TYPICAL LEVEL	
Amount of flux	Foam, Wave: 1000-2000 μg/in ² solids Spray: 750-1500 μg/in ² solids	
	Spray: 750-1500 μg/in ² solids	
Foam Fluxing Parameters		
Foam Stone Pore Size	20-50 μm	
Flux Level Above Stone	1-1 ½ inches (25-40mm)	
Chimney Opening	3/8-1/2 inch (10-13 mm)	
Air Pressure	1-2 psi	
Top Side Preheat Temperature	190-230 °F (85-110 °C)	
Bottom Side Preheat Temperature	65 °F (35 °C) higher than topside	
Conveyor Speed	4-6 feet/minute(1.2-1.8 meters/minute)	
Contact Time in the Solder (including Chip & Lambda)	2.5-4.5 seconds	
Solder Pot Temperature		
	500-530 °F (260-276 °C)	
•	536-565 °F (280-296 °C)	
	510-530 °F (265-276 °C)	
_	520-530 °F (271-276 °C)	
Sn95/Sb5	536-565 °F (280-296 °C)	

TYPICAL Lead Free Wave Solder Profile (SNAGCU)

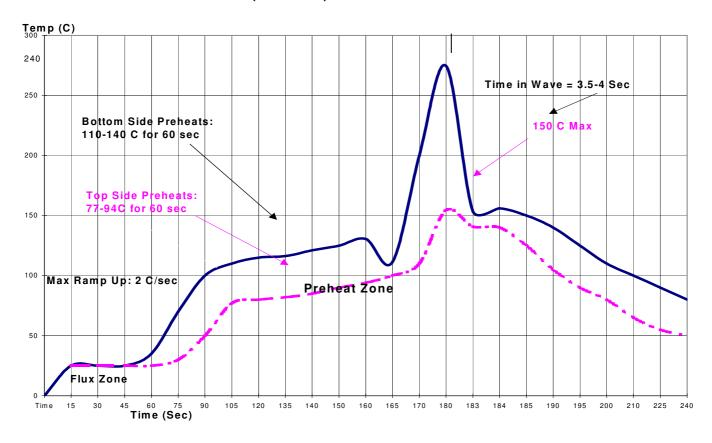




SOLDER CONNECTION

Email: sales@solderconnection.co.uk | Tel: +44(0)1291 624 400

TYPICAL Leaded Wave Solder Profile (Sn63/Pb37)



The information contained herein is based on data considered accurate and is offered at no charge. No warranty is expressed or implied regarding the accuracy of this data. Liability is expressly disclaimed for any loss or injury arising out of the use of this information or the use of the materials designated.